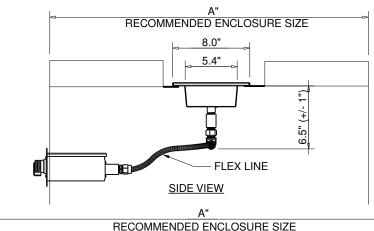
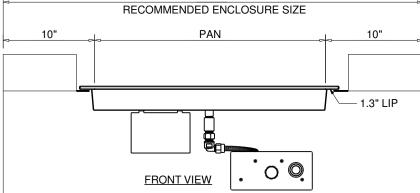


Hearth Products Controls Co CSA CERTIFIED-OUTDOOR USE ONLY FOR COMMERCIAL AND RESIDENTIAL USE



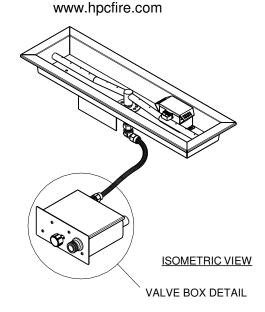


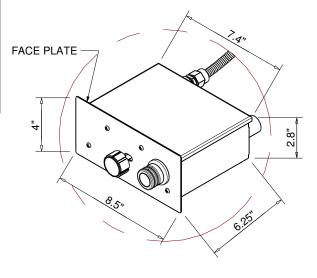
SPARK IGNITION BY AA BATTERY MATERIAL: 304 STAINLESS STEEL

PART NUMBERS	DIMENSION CHART				
	PAN	BURNER		Α"	STND FLEX
		SIZE	BTU	_ ^	LINE LENGTH
FPPK24-TRGH-FLEX	24"	23.5"	50K	44LX24W	36"
FPPK36-TRGH-FLEX	36"	35.5"	75K	56LX24W	36"
FPPK48-TRGH-FLEX	48"	47.5"	90K	68LX24W	36"
FPPK60-TRGH-FLEX	60"	59.5"	90K	80LX24W	36"
FPPK72-TRGH-FLEX	72"	71.5"	140K	92LX24W	36"
FPPK96-TRGH-FLEX	96"	95.5"	140K	116LX24W	36"

HEARTH PRODUCTS CONTROLS 3050 PLAINFIELD RD. KETTERING, OH 45432

TOLL FREE: 1-877-433-7001 PHONE: (937) 433-7000 FAX: (937) 433-0704





VALVE BOX DETAIL

1. PROPER VENTING

Notes:

- ENCLOSURES: Recommend 4 each 18 sq.in. vents on opposing sides (Minimum 2 each 18 sq.in. vents).
- 2. GAS SUPPLY FOR USE WITH FIXED PIPING SYSTEMS OR FOR USE WITH SMALL TANKS UP TO 90K.
 - Natural Gas: Operating Supply Pressure: Minimum: 6.0" W.C.; Maximum: 7.0" W.C.
 - LP Gas: Operating Supply Pressure: Minimum: 10.0" W.C.; Maximum: 11.0" W.C.

IMPORTANT: Ensure any flex line that may be used from the permanent main fuel supply to the product is rated to the stated max btu of the product and certified to ANSI Z21.75*CSA 6.27.

- 5. MODIFCATION OF PRODUCT WILL VOID ANY CERTIFICATION AND WARRANTY.
- 6. FOLLOW ALL MANUFACTURER INSTALLATION INSTRUCTIONS AND LOCAL CODES.
- 7. ALL DIMENSIONS ARE CONSIDERED TRUE AND REFLECT MANUFACTURER'S SPECIFICATIONS AS OF THE REVISION DATE.
- 8. DO NOT SCALE DRAWING.
- 9. THESE DRAWINGS ARE FOR SIZING AND PLANNING PURPOSES. ALL INFORMATION CONTAINED HEREIN WAS CURRENT AT THE TIME OF DEVELOPMENT. THE MANUFACTURER'S RESPONSIBLE FOR THE ACCURACY OF THE DRAWING.
- CONTRACTOR'S NOTE: FOR PRODUCT AND COMPANY INFORMATION VISIT www.CADdetails.com/info REFERENCE NUMBER 771-005.



PUSH BUTTON/FLAME SENSING FIRE PIT INSERT - WITH FLEX LINE LINEAR TROUGH PAN - FPPK

771-005 REVISION DATE 5/29/2018