

PCA® Spray Faucet Attachment - 0.5 gpm max Pressure Compensating Regular Size



Certified WBE Company

Features and Benefits

- ► Watercolours® design: Color coding to identify flow rate and stream pattern.
- ► Provides non-splashing, non-aerated spray.
- Pressure compensating for constant flow from 20 to 80 psi.
- ► Anti-clogging dome screen filters sediment and particles.
- Compatible with regular and vandal proof M22 & M24 metric housings.
- Available housing finishes: chrome, polished brass, brushed nickel and oil rubbed bronze.
- Laser marked housings with statutory marks.

Certifications

ANSI/NSF®-61-372 ASME A112.18.1M and CSA B125 (pending) Meets CALGreen requirements

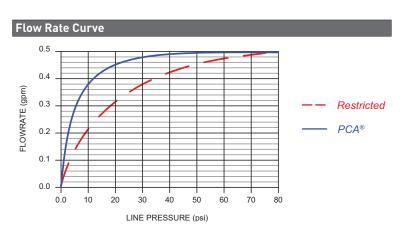
Thread & Part Number				
Part #	Designation	Thread Size		
10 235	Insert only			
10 200	Regular male	15/16"-27		
10 210	Regular female	55/64"-27		
10 220	Regular dual thread	15/16"-27 x 55/64"-27		
10 204	Vandal proof regular male	15/16"-27		
10 214	Vandal proof regular female	55/64"-27		
10 226	Vandal proof regular dual thread	15/16"-27 x 55/64"-27		
Other product combinations available.				

Packaging:

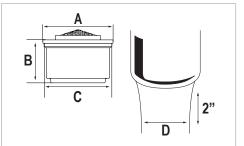
Inserts Reg. male/female/dual thread Reg. vandal proof male/female/dual thread 1 pc (bag), 6 pcs (tube), 40 pcs (tray)

1 pc (bag), 6 pcs (tube), 50 pcs (bag) 1 pc (bag), 6 pcs (tube), 50 pcs (tray)

Color Code				
Dome	Flow Regulator	Basket		
Natural	Lime Green	Light Gray		



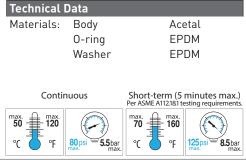




Dimensions					
No	mm	In			
A	20.85	.821			
В	13.00	.512			
С	19.95	.785			
D	≈ 25	≈ 1			







CONSERVATION WAREHOUSE •1400 Easton Rd, Riegelsville, PA • Tel: 800-875-2955 • Fax: 484-944-1590 • www.conservationwarehouse.com April 2018 - Information subject to change without notice.