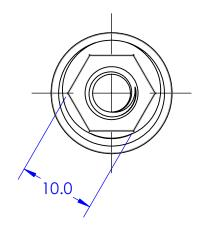
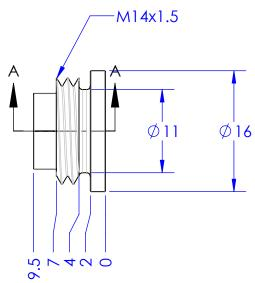
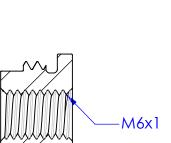
10-150-10

рме: ио:







**SECTION A-A** 

				UNLESS OTHERWISE SPECIFIED:		
				DIMENSIONS ARE IN Millimeters	DR	
				TOLERANCES: $x = 0.5$	CH	
				x.x = 0.1 x.xx = 0.01 x.xxx = 0.005	EN	
					MF	
				INTERPRET GEOMETRIC	Q.	
	PROPRIETARY AND CONFIDENTIAL THE INFORMATION CONTAINED IN THIS DRAWING IS THE SOLE PROPERTY OF STAINLESS CABLE & RAILING, INC. ANY REPRODUCTION IN PART OR AS A WHOLE WITHOUT THE WRITTEN PERMISSION OF STAINLESS CABLE & RAILING, INC. IS PROHIBITED.			TOLERANCING PER:		
				MATERIAL 316 Stainless		
		NEXT ASSY	USED ON	FINISH		
		APPLICATION		DO NOT SCALE DRAWING		

	NAME	DATE	St	
DRAWN	GM	03/16/08	88	
CHECKED			TIT	
ENG APPR.				
MFG APPR.				
Q.A.				
COMMENTS:				
			CI	

tainless Cable & Railing, Inc. 88-686-7245 (RAIL)

TLE:

Flange Nut

PR2 SIZE DWG. NO. SCALE: 2:1 WEIGHT: SHEET 1 OF 1

3

2