

P <u>E AP</u> 72M1

CHARACTERISTICS

PRAXIS SIN-71-315

Modular Wall Storage System Open and Enclosed Storage Wardrobe Coat Rod Options Small, Medium and Large Drawers 4 Drawer/Door Pull Options Adjustable Floor Glides Fixed and Adjustable Shelves Freestanding and Return Desk Options Upholstered Cushion Options

FINISH CHOICES

Praxis is available in eight finishes. The color choices are Natural Maple, Aspen, Pearwood, Windsor Cherry, Mahogany, Medium Oak, Espresso and Classic Cherry laminate.

PULLS: STANDARD

Sleek, curvilinear drawer/door pulls are solid metal and available in Brushed Chrome (W), Ebony (E), Bright Brass (B) or Oval Nickel (D) for design flexibility.

SPECIFICATIONS Drawers

All cases are 3/4" thick core with thermally fused laminate on both sides. Units are fully assembled with dowels, glue, metal brackets, screws and mechanical fasteners. Tops are 34' thick except on night stand which has a 1" thick top.

DRAWERS

Drawer fronts are constructed of 3/4" thick core with thermally fused laminate on both sides. Drawers are constructed with 5 sides for extra strength and durability. The drawer front is the 5th side and is removable in the field for repairs.

- Drawers are suspended on heavy-duty, ball bearing full-extension slides
- PROFile filing hardware is available for file or lateral file size drawers for field installation

PACKAGING

All units are properly packed in heavyduty cartons with reinforced corner pads. All packaging conforms to, or exceeds, specifications as outlined in the Uniform Freight Classification.

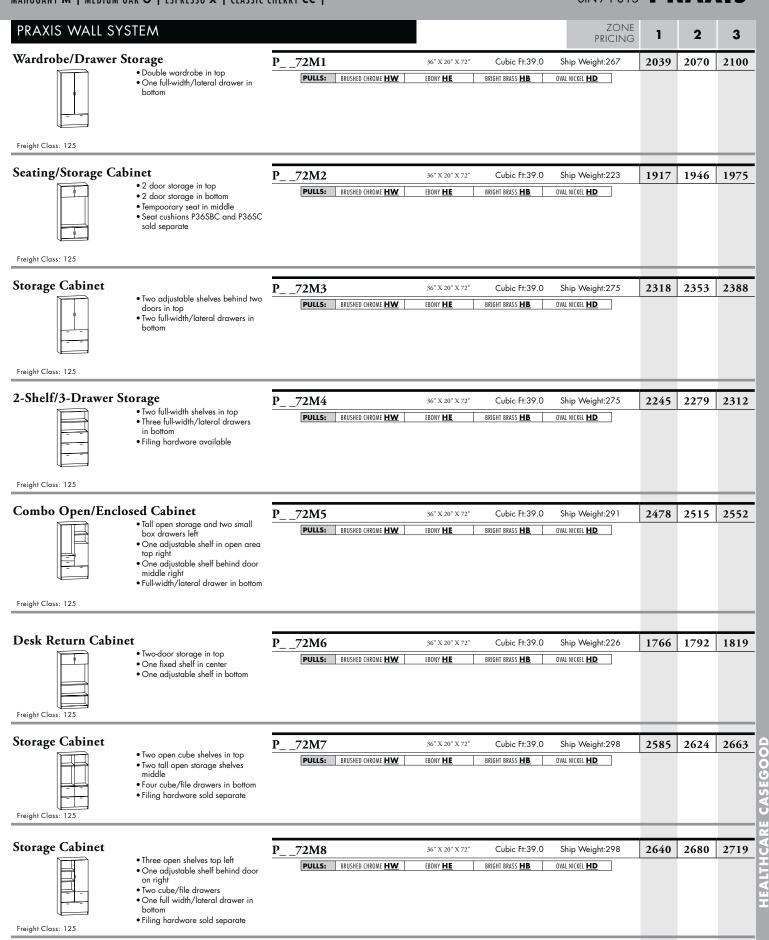
PALLETIZATION

See page 3.

CARE & CLEANING

Normal cleaning: Clean using a soft cloth and a good window cleaner which contains no ammonia, followed by wiping dry using a dry soft cloth.

Specifications subject to change without notice.

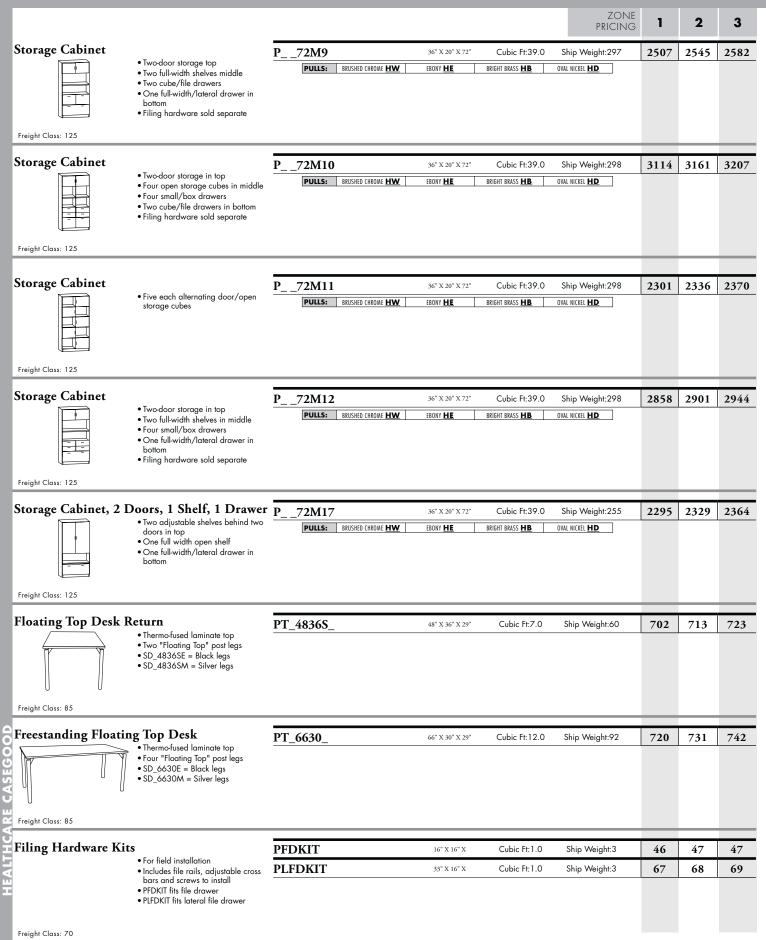


W TO ORDER **ONE FINISH**



HOW TO ORDER
CONTRASTING FINISH
ON DRAWER/ DOOR FRONT





SIN-71-315 PRAXIS

Seat Cushion for Wall System

• Seat cushion for Praxis wall unit P_ _72M2



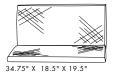
• Can be ordered in any upholstery

34.75" X 18.5" X 2.75" Freight Class: 100

P36SC

		ZONE PRICING	1	2	3
1	Cubic Ft:6.0	Ship Weight:6	245	249	252
2/COM	Cubic Ft:6.0	Ship Weight:6	268	272	276
3/COL	Cubic Ft:6.0	Ship Weight:6	294	298	303
4	Cubic Ft:6.0	Ship Weight:6	336	341	346
5	Cubic Ft:6.0	Ship Weight:6	419	425	432
L	Cubic Ft:6.0	Ship Weight:6	575	584	592
1	Cubic Ft:6.0	Ship Weight:8	339	344	349

Seat and Back Cushion for Wall System



Freight Class: 100

Seat and back cushion for for Praxis wall unit P__72M2

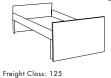
• Can be ordered in any upholstery

P36SBC

1	Cubic Ft:6.0	Ship Weight:8	339	344	349
2/COM	Cubic Ft:6.0	Ship Weight:8	384	390	396
3/COL	Cubic Ft:6.0	Ship Weight:8	438	445	451
4	Cubic Ft:6.0	Ship Weight:8	522	530	538
5	Cubic Ft:6.0	Ship Weight:8	689	699	710
L	Cubic Ft:6.0	Ship Weight:8	1000	1015	1030

PRAXIS DORM & QUARTERS

Dorm Platform/Captains Bed



- Platform bed frame
- Accepts standard 36" x 80" mattress
- Open base design accepts up the 4 under-bed storage drawers (2 per sidel
- · Ships fully assembled

P_3680

943 957 971 39" X 82" X 24' Cubic Ft:54.4 Ship Weight:191

Underbed Storage Drawer



Freight Class: 100

- Thermally fused laminate case and
- drawer front • 3mm PVC AdvantEdge banding
- Heavy-duty drawer slides
- Slides easily under Platform/ Captains Bed
- Two pulls per drawer

UBSTORE

72M40SB

36" X 19" X 12" Cubic Ft:30 0 Ship Weight:88 651 661 671

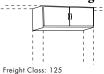
Ship Weight:75

656

665

675

Overhead Storage Bridge



- Two storage compartments behind doors
- Connects two wall cabinets at tops of cabinets
- Includes hardware for connecting to wall cabinets

Night Stand



- One utility storage drawer
- One box storage drawer Open storage in base

Adjustable leveling glides

23.5" X 20" X 29" Cubic Ft:10.3 Ship Weight:105 843 856 PNS__3 831

Cubic Ft:12.7

40" X 14.5" X 20"

Night Stand, One Drawer, One Door



- One box storage drawer
- Storage in bottom behind door
- 4 Twin-wheel casters, 2 locking
- **PNS** 2C 23.5" X 20" X 28.5" Cubic Ft:10.3 Ship Weight: 100 853 865

OW TO ORDER
ONE FINISH



HOW TO ORDER

CONTRASTING FINISH
ON DRAWER/ DOOR FRONT



